PERFORMANCE ANALYSIS AND COMPARISON OF IMPROVED DSR WITH DSR, AODV AND DSDV ROUTING PROTOCOL IN MOBILITY AND NON-MOBILITY SCENARIOS

Paresh Acharekar, Dr. Saurabh Mehta and Prof.Shraddha panbude

Department of Electronics and Telecommunication, Vidyalankar institute of Technology, Mumbai India.

ABSTRACT

Mobile Ad-hoc networks are categorized by multi-hop wireless connectivity and numbers of nodes are connecting each other through wireless network. It includes several routing protocols specifically designed for ad-hoc routing. The most widely used ad hoc routing protocols are Ad-hoc On Demand Distance Vector (AODV), Destination Sequence Distance Vector (DSDV), and Dynamic Source Routing (DSR). In this paper, we present an analysis of DSR protocol and propose our algorithm to improve the performance of DSR protocol by using small delay applied on last route ACK path when an original route fails in Mobile Ad Hoc networks. Past researchers the MANET have focused on simulation study by varying network parameters, such as network size, number of nodes. The simulation results shows that the M-DSR protocol having some excellent performance Metrics then other protocols. We have taken different performance parameters over the comparison of Modified -DSR with other three protocols in mobility as well as Nonmobility scenario up to 300 nodes in MANETs using NS2 simulator. To achieve this goal DSR is modified by using modified algorithm technique in order to load balancing, to avoid congestion and lower packet delivery.

- 1. Our area of interest for the paper is the improvement of performance of DSR routing protocol by changing in algorithm and this Improved DSR protocol should compare with remaining protocols taken in this research paper.
- 2. In this paper we made changes in traditional DSR protocol and generation of new improved DSR the different performance parameters and compare with AODV/DSR/DSDV protocols in mobility and non-mobility scenarios nodes up to 300.
- 3. We can plot the graphs throughput, End to end Delay, Packet delivery Ratio, Dropping Ratio, and average energy consumption on Mobility and Non-Mobility scenario by using Network Simulator version 2.34 for Modified DSR protocols. M-DSR, DSDV perform well when Mobility is low.

KEYWORDS

Ad Hoc Networks, Mobility Models, AODV, DSDV, EX-DSR and NS2.34

1. INTRODUCTION

A name of MANET which is a group of nodes and collection of nodes communicate with each other wireless fashion. In MANETs, because the nodes move arbitrarily these results in route changes with a good chance of packet dropping sometimes fault detection is difficult. Several previous studies indicate that some of the route formation and discovery techniques we can proportionate and optimized the traditional protocols which has actually hurt the performance in many situations and make Improved DSR. [3].

DOI: 10.5121/ijp2p.2016.7401

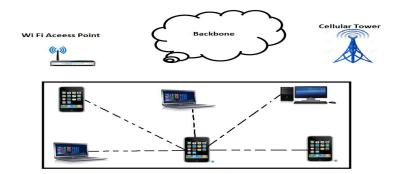


Fig1.1 Mobile Ad-hoc Network [25]

We propose three simple and intuitive changes to the routing protocol: (a) limitation of RREQ to destination with the number of route requests from sources, (b) sorting the fresh routes with RREP (c) limiting the number of routes 0kept per destination to one. Illustrate the relative significance changes the algorithm for DSR protocol. In this paper, we present a modified DSR protocol for reverse request ACK received to source and delay has applied for 2nd last node which is transfer data packets and dropping of routes hence decreases end to end delay, increase the data packet delivery ratio [12].

ROUTING PROTOCOLS OF MANET

Routing protocols for wired infrastructure neither need to handle mobility of nodes within the system nor have these protocols to be designed with reference of protocols. Most importantly, the routing protocols both wireline or wireless infrastructure are assumed to execute on trusted entities, namely the routers. But these characteristics change completely when Mobile Ad-Hoc Networks (MANETs) are considered as there are no special routers in MANETs. Hence, each node must perform routing functions in order to forward a packet to the destination. Therefore, routing protocols need to be specifically designed for MANETs [14].

CLASSIFICATION OF MANETS ROUTING PROTOCOL

Based on the instance at which the routes are set up, routing protocols for MANETs can mainly be classified into the three categories [19] illustrated in Figure 2.

• TABLE-DRIVEN (OR PROACTIVE) ROUTING PROTOCOLS

i. DESTINATION SEQUENCED DISTANCE VECTOR (DSDV)

This algorithm uses routing table like Distance vector every routing table tagged with the sequence number, generated by destination. Each mobile station advertises its own routing table to its current neighbors [13]. DSDV is one of the early algorithms available and the main advantage of every entry should mark in sequence number and every node maintains a list of all destinations.

• REACTIVE ROUTING (ON-DEMAND) PROTOCOL

ii. AD HOC ON DEMAND DISTANCE VECTOR (AODV)

In this Route Request (RREQ) and Route Reply (RREP) in route discovery process. When the packet transverse source to destination then destination node received the RREQ request and to

set reverse path. When the RREQ reaches a mobile node, which knows a route to the destination or the destination itself, the mobile node responds to the RREP request sent from destination node to intermediate nodes. The Route Reply travels along the reverse path setup when Route Request is forwarded [7].

iii. DYNAMIC SOURCE ROUTING (DSR):

In DSR, the RREQ packet contains all the information of destination route which is route request packet as it is propagated through the network. When RREQ request received in destination. This means that the source may receive several RREP messages.DSR should select optimize path which maintenance process to speed up the route. The main difference between DSR and AODV:in DSR it is stored in the source while in AODV. In discovery phase of both is based on flooding & regardless of their potential in actually set up the network load [10]

2. PROJECT PROCESS STRUCTURE

Please find the above flow chart of my M.E research project process diagram which is showing of performance of routing protocols. We have taken some stuff which is helping much to enhance work, taken into account choosing the data should be done carefully in order to obtain correct information. This data will be analyzed and criticized as well. The below flow chart fig 2.2 is process structure of research paper and will carry out the main steps for this project to achieve the objectives to understand the project. In this work we have developed improved DSR and comparatively study with rest of three protocols which have taken using NS2 simulator under Linux OS.

FLOW CHART

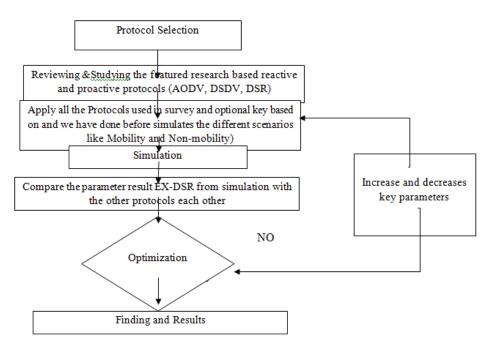


Fig:2.2 Process structure of Flow chart

3. RELATED WORK

Please follow the below table for the performance of Routing Protocols and previous researcher work. I have added extension of this work with my research and implementation of this ides in my research paper.

Sr No	References	Parameter	Previous Work analysis	Implementation of project
1	Samayveer et al [13], Ashish et al .[10]	Work	AODV and DSR used in On demand route discovery phenomenon's did use for source routing and route cache.	working on route discovery and route maintenance in Improved DSR
2	Parul s et al.(18),Sandeep Gautam et al. [1],	Protocols used	Comparison of DSR,DSDV,AODV with performance metrics	We have improved the delay and dropping ration in Ext- DSR
3	M. Q. Rafiq et al. (10) and Dipankar S et al. (22)	Performance criteria	As per simulation work, AODV protocol shows better performance as compared with others in higher number of nodes (up to 200)	As per simulation work DSR perform low as high number of nodes so we will improve the performance of modified DSR (similar to AODV) with largest no of nodes (up to 300)using Routing Algorithm for Ex-DSR
	Preeti G et al. [19]	Destat	As per graphs the DSR	We will improve PDF
4	Liliana E et al.[4]	Packet delivery Ratio	PDR performance decline drastically (up to 100 nodes) when the increased no of node	performance of modified DSR when increasing no of nodes (after 100) using the modified algorithm
5	Gulati et al. [17]	Nodes	In this paper author worked on nodes in one scenario and An detailed simulation of DSDV, AODV, DSR with 200 mobile nodes	AODV show good performance in a network with low mobility whereas AODV We have used up to 300 nodes so that an Improved DSR improve the throughput and packet dropped parameters
6	Sabina Barakoviet al. [5]	Performance criteria	We carried out the simulation analysis of AODV and DSR. Their simulation has a model of 50 and 100 at varying number of nodes. The throughput and the average end-to end delay are used as the evaluation metrics for the simulations.	Their main finding is that source routing is much more efficient than the distance- vector-based protocols, like AODVso that we have to use EX-DSR protocol Algorithm to improve maximum performance parameter Ratio with higher number of nodes.
7	P.Manickam et al. [12]	Protocols used	Performance comparison of two prominent on-demand reactive routing protocols (DSR and	Ex-DSR preferable for comparatively average amount of mobility and low traffic as per AODV protocol.

			AODV) shown in	
			previous thesis and	
			one proactive routing	
			protocol (DSDV) is	
			presented.	
			Here the Performance	
			comparison of AODV	
			and DSR routing	
			protocols in a	
			constrained situation is	We have used Ex-DSR
		Performance	done in paperThe	
8	PrachiguptaE et al		authors claim that the	routing Algorithm to reach
	[20]	criteria	AODV outperforms	the AODV performance
			DSR in normal	parameters.
			situation but in the	
			constrained situation	
			DSR out performs	
			AODV.	
			For application	
			oriented metrics such	
			as delay and	
			throughput, DSR	We have used Ex-DSR
0	DrMudassar et al	Application	outperforms of AODV	routing Algorithm to reach
9	[21]	Metrics	when the numbers of	good performance of all
			nodes are smaller	performance parameter.
			thenDSR is good one	X X
			mentioned in this	
			paper	
			Worked on upto 50	We have proposed the
		congestion	nodes with CBR traffic	Improved DSR in both
10	Nitin Tyagi et al	and	in MANET but higher	mobile nodes as well as
10	[16]	performance	nodes congestion	constant nodes upto 300 and
		parameter	might happened in this	we get some positive results
		1	scenario.	
		r	e 11	in performance parameters.

International Journal of Peer to Peer Networks (IJP2P) Vol.7, No.1/2/3/4, November 2016

Table: 3.2 Various Research Paper

3.1 PERFORMANCE METRICS

This subsection provides the general terminology of performance metrics that we consider for the simulations throughout our research work presented in this thesis.

• PACKET DELIVERY RATIO :

Packet Delivery Fraction = received packets/sent packets * 100.

• AVERAGE END TO END DELAY :

This has all delays influenced by discovery process and queuing at rebroadcast packets in delay at the MAC, propagation and transfer times of data packets.

• THROUGHPUT :

When the numbers of packets are broadcast then same number of data packets received per unit time in the network during the simulation.

• PACKET DROPPING RATIO :

Packet Delivery Ratio (PDR) is the ratio between the number of packets transmitted by a source and a number of packets received by a sink (destination).

• AVERAGE ENERGY CONSUMPTION:

Average Energy has been consumed when the packet has sent in network.

3.2. NETWORK SIMULATOR 2

In this paper, we use NS2 to simulate our proposed model and evaluate the performance of MDSR with DSR.NS2 is an object oriented, open source network simulation tool, which can be used by researchers both the networks. The languages are used in NS2, OTcl and C++. Moreover, NS2 supplies number of models and protocols can help us of NS2 shows in below.We use OTcl script file for simulation, then NS2 interpret the script and output the simulation process and result to an output file. The simulation process and result can be shown by Nam and X graph files. Please find the network simulator output file [9].

4. EVALUATION OF MODIFIED DSR

We analysed the performance of the original DSR previous research and the impact of DSR components discussed and with the reference of explanation on intermediate node replies, we modified the DSR code so that when any fresh route form or new request come in the network We also modified the route replies and track of route creation time and ages of routes used.

A. DESCRIPTION OF MODIFIED ALGORITHM

In the original DSR protocol, when source node has no route for destination in its route cache then it generate a route request message for searching route, and then broadcasted to a network till the time to live is expired or the route is found. All the intermediate nodes are without considering no. of hope it may have which will cause congestion at node which will affect the overall performance of DSR protocol so that I have proposed that Improved DSR protocol (EX-DSR) which has improvement done in the route reply (RREP) method Due to number of nodes sends the RREP created the congestion and caused the collisions in network in normal DSR.

Each data packet sent then carries in its header the complete the request to nodes. We have included the delay on reverse ACK path from the source (we just introduce a delay on last node when destination sends a RREP). In dynamic source routing. Our proposal is to modify the basic DSR to reduce the redundant RREPs. The below figure showing the basic architecture of Ex-DSR protocol [21].

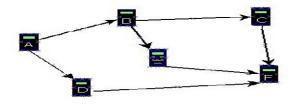


Figure: 4.1 EX-DSR working scenario [18]

Suppose node A want to communicate with node F, then it may be possible that node A have no straight link with node F ,but it have link with node B who has link with node C and E, and E & C is further linked with F. So node A will use intermediate node to communicate with node F. The node in mobile ad hoc can be a mobile, notebook, and computer. All of these nearest node have the route to destination node in its route cache like node A has the route "BCF" and "BEF" and neighbour D is direct link to F. All the intermediate nodes which will cause congestion at node B which will affect the overall performance of DSR protocol. To solve such type of problem DSR should prevent route reply storm and the idea is given in DSR RFC. In our work we just introduce a delay on last node when destination sends a RREP. The original DSR keeps multiple routes to a destination and minimum hop count routes we modified the route cache such that it maintains routes [22]. The below figure 4.1 flow chart evaluated the difference of traditional DSR and modified DSR working mechanism.

TRADITIONAL DSR

Please find the below DSR header format which includes the below parameters.

- The Small fixed-sized, sequence of 0 carried of 4-octet portion or DSR options carrying optional information. For IPv4, the DSR header carried out the IP header in the packet followed by traditional UDP.
- When the header allows the DSR option header present in packet, then multiple number 4 octets are present in actual length of DSR option header which has total combined length present.

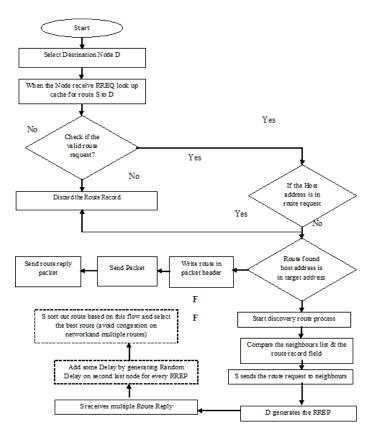


Fig 4.1Packet Formats of Modified DSR

0										1										2										3	
0	1	2	3	4	5	6	7	8	9	0	1	2	3	4	5	6	7	8	9	0	1	2	3	4	5	6	7	8	9	0	1
+-+	+	+-+	+-+	+-+	+-+	+	+-+	+-+	-+		+	+	+	+	+	+	+	+	+	+	+-+	+	+	+	+	+	+	+	+	+	+
1	Ne	ext	: F	lea	ade	er		F		E	Res	se	rve	ed		1				Pa	avi	10	ad	L	end	gtl	n				
+-+		+-+			+-+	+	+-+	+-+	-+		+	+	+	+	+	+	+	+	+	+	+-+	+	+	+	+	+	+	+	+	+	
														01	ot	ior	ns														

Fig: 4.2 Fixed Portion of DSR Options Header

Source Node Address	Intermediate Node Address	Intermediate Node Address	Intermediate Node Address	Destinatin Node Address	DATA
------------------------	---------------------------------	---------------------------------	---------------------------------	-------------------------------	------

Fig: 4.3. Data Packet Format of DSR protocol

B. MODIFIED DSR

In technicality, information from the transmission links, such as packet header, should pass all the route information to source node towards the intermediate nodes of paths in routing of protocol. Each wireless node can communicate with any node within range, which depends on capacity at the receiver node. We modified the route reply packet format addition of random delay on last node with packet format is worst value of signal strength along with delay parameter route from destination to source.First we modify the protocol's internal data structure to add additional field for storing the small delay value during the route Reply process. The changes have been made particularly to the RREQ, RREP and route cache. The Modified DSR has good throughput and PDR less delay compared with Conventional DSR.

Next Header (8 Bits)			erved bits)	Payload Length (16 bits)				
Options	I	Data		delay with ength (8 bits)				

Fig: 4.4 Modified Route Reply packet format of DSR

Source Node Address	Destination Node Address	DATA	Random delay
------------------------	-----------------------------	------	--------------

Fig :4.5 Data Packet Format of Modified DSR protocol

PSEUDO CODE

- 1. Get route for packet from source to destination
- 2. /* make the route request packet */
- 3. /* make the route request packet */
- 4. # end if /* NEW_SALVAGE_LOGIC *
- 5. Send route code
- 6. Send packet after accepting route reply
- 7. Code to send route request
- 8. Code to return response to the source as request

5. SIMULATION SET UP

In the simulation Modified DSR use unique optimization method in as per name SRD. We have taken the below parameters for simulation of EX-DSR protocol with find out the average end to end delay, Packet delivery ratio, Throughput and Average Energy Consumption for 50,100,150,200,250 and 300 nodes. In the simulation, it has been shown that the performance of E-DSR is much better than DSR. The Mobile ad-hoc network consists of up to 300 wireless nodes, moving about over 500 X 500 flat spaces for 200 seconds of simulated time. The constant bit rate (CBR) flows are deployed for data transmission. The RWP model is used in simulation. In order to enable direct, fair comparisons between the DSR, AODV, DSDV and EX-DSR, Each run of the simulator accepts a scenario fileas input that actual movement of every node and set as all the data of packets in sequential manner. The evaluations are based on the simulation of two scenarios. The simulation set up remains same for first part only includes the modified EX-DSR protocol with mobility and non-mobile nodes. In this simulation the traffic sources to be constant bit rate (CBR) source.

Parameter	Parameter Value
Simulator	NS-2.34
Simulation grid size	500x 500
MAC layer Protocol	MAC 802.11
Channel type	Wireless channel
Routing protocols	EX-DSR
Mobile nodes	50.100.150.200.250.300
Antenna Type	Omnidirectional antenna
Propagation Model	Two Ray Ground
Packet size	500 bytes
Traffic	CBR (UDP)
Simulation time	200 sec
Link Layer	Type LL
Mobility Model	Random Way point model
Maximum speed	10 m/s

5.1Parameter values taken in simulation

6. GRAPHS EX-DSR WITH THREE PROTOCOLS IN MOBILITY SCENARIO

6.1.1. THROUGHPUT

From the above figure 6.1.1 it is clear that EX-DSR has very good throughput then the other protocols AODV and DSR. For DSDV protocol, first the throughput decreases and remains constant for some time. However it is not consistent over the period of time. The AODV shows the consistent behaviour over a period of time for different number of nodes. Thus AODV and EX-DSR shows a better performance as compared to other two protocols.

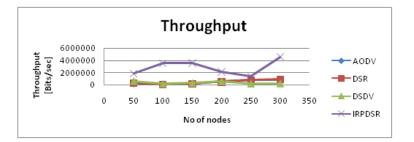


Fig: 6.1.1 Throughput vs Number of Nodes

No of Nodes	AODV	DSR	DSDV	IRPDSR
50	216500	334153	613065	1859360
100	51008	51304.5	174442	3517280
150	187842	171248	302579	3549440
200	551278	479384	563308	2116480
250	712032	736625	182306	1352160
300	767654	897654	220914	4567680

Table 6.1.1 Readings of Throughput vs No of nodes

6.1.2 PACKET DELIVERY RATIO

In Figure 6.1.2 and table 6.1.2 we have observed that Modified DSR has a better PDR value up to 200 nodes when compared to DSR and DSDV having good PDR from 200 nodes. This is because in the time waited at a node, which findan path when broken any link then DSR is rendered useless at that point. Modified DSR slightly outperform than DSR.

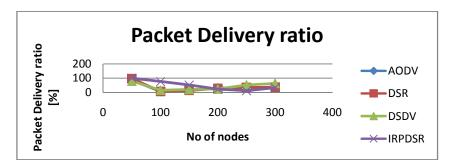


Fig: 6.1.2Packet Delivery Ratiovs Number of Nodes

Table 6.1.2Readings PDR vs No of nodes

No of Nodes	AODV	DSR	DSDV	IRPDSR
50	84.8372	96.3248	78.4119	99.3248
100	5.95087	6.16733	14.9198	75.53
150	14.6446	13.7664	20.4225	51.2664
200	30.9199	27.4362	23.0888	22.0276
250	32.1339	33.6456	51.8034	11.3255
300	34.654	35.7654	62.6581	32.6498

6.1.3 END TO END DELAY:

Fig 6.1.3 shows the analysis of Delay. For DSR protocol it is found that average initial delay varies from 0.2 to 2.2. For AODV and DSDVobserved that the delay varies from 0.5 to 1 and continuously varying. Even the EX-DSR shows 0 to 2.0 which shows its inconsistency. Thus it can be seen that DSDV and AODV protocol performs better than other two in case of delay. The highest delay could be seen in case of Ex-DSR protocol.

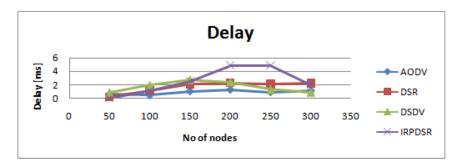


Fig: 6.1.3Delay vs Number of Nodes

No of Nodes	AODV	DSR	DSDV	IRPDSR
50	0.564031	0.243947	0.88559	0.0287013
100	0.445553	1.19583	1.94105	1.14517
150	1.05896	2.10176	2.72909	2.51869
200	1.2968	2.27998	2.38812	4.84595
250	0.92875	2.13679	1.31997	4.82215
300	1.1275	2.26871	0.93151	2.0475

Table 6.1.3 Readings Delay vs No of nodes

6.1.4. PACKET DROPPING RATIO

In the figure 6.1.4 observed that packet dropping ratio of IRP-DSR is lowest as compared to other all three protocols because of when the node size. When the node size increases then numbers of packet send source to destination and RREP request to destination s node due to characteristics of IRP-DSR form alternate path to send other packets which means smoothly delay applied to 2nd last nodes send RREP request to source node.

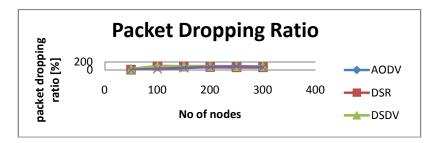


Fig: 6.1.4Packet Dropping Ratio vs Number of Nodes

No of Nodes	AODV	DSR	DSDV	IRPDSR
50	15.1628	3.67521	27.0342	0.675214
100	94.0491	93.8327	95.7602	24.47
150	85.3554	86.2336	93.9476	48.7336
200	69.0801	72.5638	94.38	77.9724
250	67.8661	66.3544	91.4103	88.6745
300	69.8948	65.5467	91.3248	67.3502

Table 6.1.4 :Readings Packet Dropping Ratio vs No of nodes

6.2 GRAPHS OF EX-DSR WITH THREE PROTOCOLS IN NON-MOBILITY SCENARIO

In this section we are analysed the EX-DSR protocols in other three protocol in nonmobility scenario.

6.2.1 THROUGHPUT

In this figure 6.2.1 state that the M-DSR throughput is very high as compared with all three protocols because of If routes are ordered by freshness, and the first route fails, it is very likely old routes has stored in cache memory. By trying all the routes in the cache before sending a new route request, a lot of time and bandwidth is wasted. EX-DSR have a much larger and as per figure the maximum overload he packets which means the number of packets to be dropped is less. High throughput and less overhead when the network is congested and AODV, which keeps only one route per destination, performs well at low traffic.

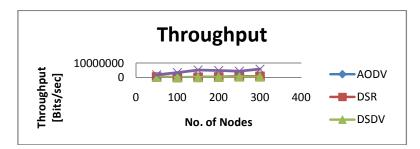


Fig: 6.2.1 Throughput vs Number of Nodes

Table 6.2.1: Readings Throughputvs No of nodes

No. of Nodes	AODV	DSR	DSDV	IRPDSR
50	250113	327655	337387	1866400
100	32258.3	31485.7	32288	3390080
150	161367	169092	91200	5182880
200	337186	338347	185418	4895680
250	747659	745504	397731	4459680
300	791234	795437	407641	5793760

6.2.2 PACKET DELIVERY RATIO

Fig 6.2.2 shows that Modified DSR has a better PDR value when compared to DSR as simulation time increases but when the nodes are increases the M-DSR has decreases from average value of PDR 65. In this technique, only one route determined to be the main route and trend is to keep

multiple routes and switch to a new one as soon as one fails. If the request times of two routes are the same, then a route with shorter hop count is given preference over a longer route. This is due to the reason that as node size has increase modified DSR find suitable alternate route to send the packet if the current link has broken whereas DSR has no choice at that point same are DSDV which become lower PDR then M-DSR.

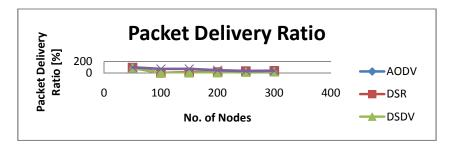


Fig: 6.2.2Packet Delivery Ratio vs Number of Nodes

No. of Nodes	AODV	DSR	DSDV	IRPDSR
50	97.9535	94.453	93.7094	99.7009
100	3.78286	3.78629	3.78629	72.7985
150	12.5855	13.6763	7.12701	74.859
200	18.9219	19.7196	10.4143	50.9525
250	33.7407	34.8531	17.9539	37.3538
300	37.5425	38.5334	25.6532	41.4138

6.2.3.END TO END DELAY

In this figure observed that when the number of nodes is increases then the amount of delay also become increases in non-mobility scenario of M-DSR.The delay is also affected by high rate of CBR packets. The high delay at a mobility factor of 0-1 then the other protocols so that this M-DSR protocol not satisfied the delay parameter.

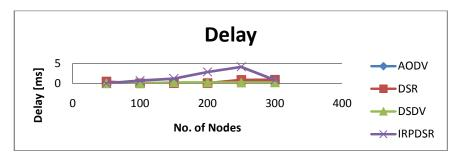


Fig: 6.2.3Delayvs Number of Nodes

No. of Nodes	AODV	DSR	DSDV	IRPDSR
50	0.208385	0.453372	0.0291946	0.0228194
100	0.00346614	0.0286712	0.00235392	0.702086
150	0.0397165	0.051656	0.237831	1.21257
200	0.069358	0.0541943	0.222336	2.86172
250	0.695796	0.885329	0.22659	4.14028
300	0.70987	0.91234	0.23657	0.849929

Table 6.2.3: Readings Delayvs No of Nodes

6.2.4.PACKET DROPPING RATIO

As shown in figure conclude that the AODV shows a better result than DSR. EX-DSR will have a much larger byte overhead than AODV at higher data rates. The M-DSR gives the better results of highest numbers of nodes then the other protocols. It is also possible that a route to destination might not have been discovered and the wait time that each node suffers might have produced that collision. At the highest data rate, DSDV is almost as good as DSR. both AODV and DSR are dropping a large fraction of the packets.

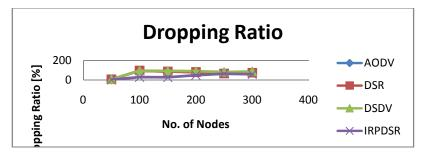


Fig: 6.2.6Packet Dropping Ratiovs Number of Nodes

No. of Nodes	AODV	DSR	DSDV	IRPDSR
50	2.04651	5.54701	6.2906	0.299145
100	96.2171	96.2137	96.2137	27.2015
150	87.4145	86.3237	92.873	25.141
200	81.0781	80.2804	89.5857	49.0475
250	66.2593	65.1469	82.0461	62.6462
300	75.7678	72.5443	86.7656	58.5862

Table 6.2.6: Readings Dropping Ratio vs No of Node

7. CONCLUSION AND FUTURE SCOPE

This paper presents modified DSR protocol in Ad Hoc networks. To enhance the performance of DSR,MDSR has been introduced which using ACK path as the backup route and random delay on last node when the original route is no longer in use resolve the unnecessary data packets sends which means the retransmission happened when the any drop down packet then it should to resend. The intention of the mechanism is to reduce the waiting time of data transmission before route is re-established. In doing so, the packet dropping ratio will be reduced. Besides, the packet delivery ratio will been enhanced. The simulation results show that the new protocol has better

performance than DSR and other protocols. **Our proposed techniques perform significantly better than previously proposed modifications at high nodes in both scenarios.**

Whenever the topology of the network changes, therefore, DSDV shows poor performance for dynamic networks and EX-DSR and DSR performs well in dynamic network as well as static network. However DSDV is more expensive due to take more time update the routing table in simulation time than EX-DSR at higher rates of mobility due to use the source routing as per AODV algorithm. Considering overall performance of EX-DSR it performs well in low (100) and high (200) nodes compared with other protocols.EX-DSR showed good performance at all mobility rates and movement speed. The EX-DSR protocol has not satisfied the some performance parameters like packet delivery ratio and delay due to highest numbers of nodes.

Reference

- [1] "An Analysis of DSR, DSDV, AODV and Adv.-AODV Routing Protocols inMANET" by Sandeep Gautam, Shashank dwivedi, IJRITCC, August 2015.
- [2] "A Quantitative Analysis and Behavioral Study of Routing Protocols in MANET" by Gyanendra Kumar Pallai, S Meenakshi, Amiya Kumar Rath, BansidharMajhi, IJCSMC, Vol. 3, November 2014.
- [3] "Applications of MANET Routing Protocols in Sensor Network" by VenetisKanakaris, David Ndzi, and Kyriakos Ovaliadis, (IJRRAN), December 2011.
- [4] "Assessment Of Throughput Performance Under NS2 In Mobile Ad Hoc Networks (MANETs)" by Liliana EncisoQuispe and Luis Mengual Galan, 2013 Fifth International Conference on Computational Intelligence, Communication Systems and Networks.
- [5] "Comparison of MANET Routing Protocols in Different Traffic and Mobility Models " by Sabina Barakovi, SuadKasapovi and JasminaBarakovi, Telfor Journal, 2011.
- [6] "Enhancing DSR Protocol Performance in Mobile Ad Hoc Network Using ACK Reply" by ABDULLAH GANI, QI HAN, NOR BADRUL ANUAR, OMAR ZAKARIA, ISSN Feb 2009.
- [7] "Enhanced-DSR: A New Approach to Improve Performance of DSR Algorithm" bySharmin Sultana, Salma Begum, Nazma Tara, ijcsit, April 2010.
- [8] "Evaluation of AODV, DSR and DSDV Routing Protocols for Static WSNs: ASimulation Study" byAli A.S. Ihbeel, HaseinIssaSigiuk, Journal of Networking Technology, August 2012.
- [9] NS-2 Network simulator http://www.isi.edu/nsnam/ns
- [10] "Performance Evaluation of Energy Consumption in MANET" by Ashish Kumar, M. Q. Rafiq, Kamal Bansal March 2012
- [11] "performance comparison of AODV,DSR and LAR1in Mobile Ad hoc network on simulation Time" by Rajeev Paulus, tanbeerkaur, reema Garg, journal,IOSR-JECE,Oct@ 2013.
- [12] "Performance comparison of routing protocols in MANET by P.Manickam, t.gurubasker,IJWMN,journal, feb 2011.
- [13] "PERFORMANCE INVESTIGATION OF ROUTING PROTOCOLS OF MOBILE AD-HOC NETWORKS USING CBR AND TCP TRAFFIC" by Samayveer Singh, A K Chauhan and AvinashSoam, JGRCS, June 2011
- [14] "Performance Analysis and Comparison of MANET routing Protocols" by Kuljit Kaur, Swati Jindal, Lavneet Bansal, IJCSIT, 2011.
- [15] "PERFORMANCE ANALYSIS OF AODV, DSDV AND DSR IN MANETS" by Akshai Aggarwal, Savita Gandhi, NirbhayChaubey, IJDPS, November 2011.
- [16] "Performance Comparison and Improvement of Routing Protocol-DSR" Nitin Tyagi : G.L.A.I.T.M, Mathura
- [17] "PERFORMANCE COMPARISON OF MOBILE AD HOC NETWORK ROUTING PROTOCOLS "By Mandeep Kaur Gulati and Krishan Kumar, IJCNC, March 2014.
- [18] "PERFORMANCE ANALYSIS OF AODV, DSR AND DSDV ROUTING PROTOCOLS IN MOBILE AD-HOC NETWORK (MANET)" by PARUL SHARMA, ARVIND KALIA AND JAWAHAR THAKUR, ISSN: 0976-8742, February 15, 2012
- [19] "Performance comparison of AODV, DSDV, DSR routing protocols in MANET" by Preetigaharwar, Sunil gupta, research paper, IJARCSSE@2013.

- [20] "The effect of velocity of nodes on the performance of routing protocols in MANET" by ZubairIqbal,Prachigupta, ,journal,IJCA,july@2013.
- [21] "Varying Pause Time Effect on AODV, DSR and DSDV Performance " by Zafar Mahmood, Muhammad Awais Nawaz, DrMudassar Iqbal, Saleem Khan, Zia ulHaq, ijwmt, March 2015.
- [22] "Competitive study of Ad hoc Routing protocol AODV,DSR,DSDV in Mobile Adhoc network" by Pranav kumarsingh, Dipankar Sutradhar, Journal ISSN.

AUTHORS

Paresh Acharekar is working as Software consultant in Atos Origin India Private Limited (French MNC), India and I am student of VIT, Engineering College Mumbai, India. My research is focus on routing protocols in MANET Mobility as well as Non-Mobility scenarios and Wireless networking, Ad-hoc networks, Network management.

Dr. Saurabh Mehta is Professor and Head Department of EXTC, VIT Engineering College Mumbai, India and his area of specializations includes a core wireless network, Sensor Network. His wireless and NS2 ideas helps me lot in this research paper.

Prof. Shraddha Panbude is working in VIT Engineering College Mumbai, India and she is my guide of Master's project.



